

OPTIMIZE EQUINE NUTRITIONAL REPORT

Equine Plan Includes

- 10 Key Optimization Areas
 - Key Support Indicators
- 6 Step Optimization Plan
 - Feed Restrictions
- Feed Additive Avoidance
 - Feed Adjustments

Program for:

This program created by:





OPTIMIZE EQUINE NUTRITIONAL REPORT

AN INTRODUCTION FROM VETERINARY PROFESSIONALS

"Optimize EQUINE" is a simple and proven system of aligning the equine environment to optimize physical, mental and emotional potential of the animal.

The environment controls up to 98% of the way in which many genes express themselves. This means the way in which they act physically and control virtually all aspects of metabolism and life.

Currently your horse, and almost every other horse on the planet, is operating below its potential due to the effects of the environment. Processed foods, low nutrient intake, environmental challenges, frequency interference influences could be responsible for a breakdown in the horse's normal day to day functions.

These functions are the everyday basic processes which are crucial to the way in which your horse's physical body expresses. Firstly, the quality of new cells your horse's body creates to repair itself and secondly, the nervous system and enzyme processes which are responsible for all bodily processes.

As the environment controls gene expression it is the most crucial aspect of producing optimized cells, which in turn produce optimized tissues, which in turn produce optimized organs and finally systems and the entire organism – or optimized horse!

Your horse's enzyme processes are entirely reliant on a constant supply of vitamins, minerals and amino acids for them to operate. Your horse's nervous system is strongly affected by the environment, additives and frequency interference. All of these factors can contribute to a breakdown in metabolic function.

For your horse to achieve its potential, it is essential that these processes are working at their optimized levels. Anything less the optimum and the effects will be felt in a loss of function, which can be reflected in low energy, poor rest, weak immune, poor concentration, moodiness, general aches and pain, slow recovery, susceptibility to injury and more. If left in a sub-optimal state for too long, then this can eventually lead to chronic issues.

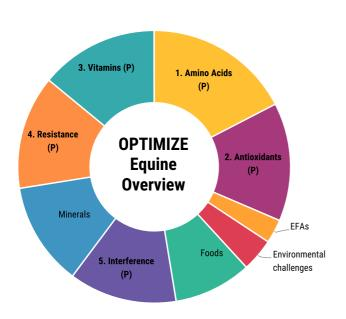
The "Optimize EQUINE" program is designed to help identify many of the common environmental influences that could be leading to a less-than-optimum output of genes, enzymes and metabolic function and to provide a 90-Day Plan for dealing with these issues and optimizing your horse through dietary, nutritional and supplement programs.

Santiago Bachmann

business.cell-wellbeing.com



KEY OPTIMIZATION OVERVIEW



Systems Support Summary
Cellular Hydration
Cardiovascular System
Immune System
Musculoskeletal System
For full indicators see page 4.

Foods Restrictions Summary		
Coconut Oil	Molasses	
Yarrow	Eucalyptus	
Pumpkin Seeds	Corn Flakes	
Sunflower Seeds	Parsley	
Barley Grass	Thyme (Dried)	
For full feed restrictions indicators see table on page 22.		

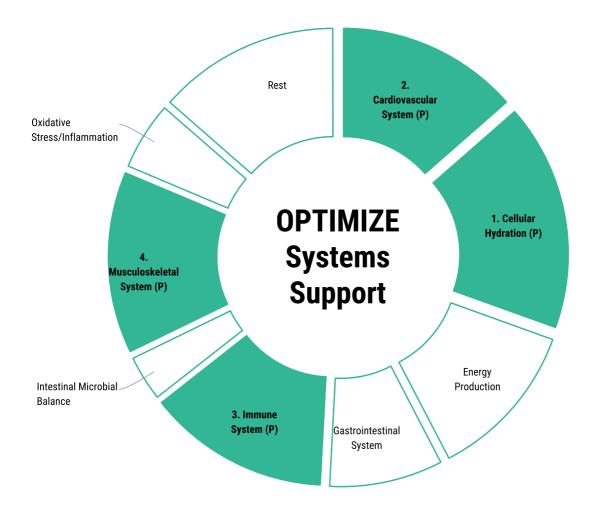
Category	Indicator	Information
Amino Acids	Alanine. Glycine. Arginine. Valine	For full results see the chart on page 14. For food sources refer to page 25.
Antioxidants	Sulforaphane. Zinc. Anthocyanidins. Vitamin C	For full results see the chart on page 12. For food sources refer to page 25.
Vitamins	Vitamin B2. Vitamin B9. Vitamin D3. Betaine	For full results see the chart on page 6. For food sources refer to page 25.
Resistance	Virus. Fungus	For full results see the chart on page 18.
Interference	Electrosmog. Electromagnetic alternating field. ELF (Extremely Low Frequency). Mobile telephone, GSM (0,9 GHz)	For full results see the chart on page 20.
Foods	Please refer to the food table on page 22 of the plan.	For full results see the chart on page 22.

The Key Indicators Chart

The larger the segment in the chart the higher the epigenetic relevancy indicator, which means the item is more of a **Priority** for you to address. Lesser items are marked **Advisory** or **Consider** and no indication means low relevance. These are indicators of underlying issues, which you should consider addressing using the suggested nutritional food intake programs.



SYSTEMS SUPPORT INDICATORS



The above chart indicates which areas may require nutritional support by cross referencing the other chart data and comparing the total number of relevant support factors indicated for each area. This is an indicator of a support requirement only and not a diagnosis of any physical malfunction within the any specific area. If you are concerned about the physical function of any of your horse's systems processes, you should seek the help of a qualified veterinary surgeon.



CIRCULATORY SUPPORT INDICATORS

Poor circulation reduces the ability of your horse's body to transport nutrients and oxygen to where they are needed.

You can support your horse's circulation with good nutrition as outlined below.

Circulation can be supported by many nutrients and it's important to ensure that your horse gets this balance daily. The chart below indicates which nutrients can be important to help optimize circulation. The more of these that appear in the table below, the higher level of support the circulation system may require with your horse's final support level indicated in the column on the right. Remember that this is not a diagnosis of the function of your horse's circulatory systems.

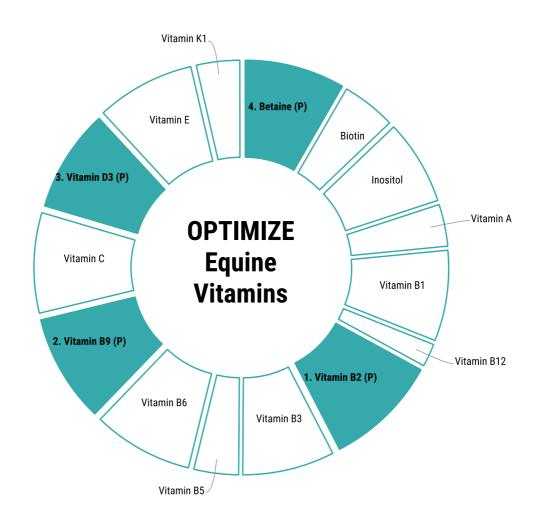
Circulatory Nutrition Support Indicators	Selenium	Superoxide Dismutase	lodine	
Support mulcators	Vitamin B2	Vitamin C	Vitamin E	7+ indicators
An indication that your horse may require	Vitamin D3	Vitamin K1	Vitamin B3	High Support
nutritional support to	Vitamin B6	Vitamin B12	Vitamin B9	
optimize his or her circulatory systems is not	Taurine	Arginine	Citrulline	
a diagnosis that your horse	Carnosine	Alanine	Serine	4-6 Indicators
has any issues or a condition. If you are	Methionine	Cystine	Lysine	Moderate Support
concerned about your horse's circulatory health	Histidine	Proline	Co-Enzyme Q10	
you should consult your	Potassium	Sodium	Flavonoids	
veterinary surgeon before starting a nutrition or	Anthocyanidins	Polyphenols	Magnesium	2-3 Indicators Maintenance Support
exercise regime.	Betaine			



VITAMINS INDICATORS

Priority - Increase Intake





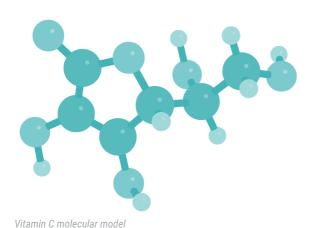
Category Indicator Chart

The above chart provides you with an overview of the vitamins indicators which are specific to your horse. If this category is marked with Priority, Advisory or Consider then these are items which you might wish to address for your horse's nutritional regime.



EQUINE VITAMINS

ABOUT VITAMINS





Vitamins are organic compounds which are needed to sustain life. An organic compound contains carbon. When an organism (living thing) cannot produce enough of an organic chemical compound that it needs in tiny amount and has to get it from food, it is called a vitamin. Vitamins play a vital role in the enzymatic processes of your horse's body and a shortage of them in the equine diet can cause a host of wellness related problems. Horses at maintenance usually have an adequate amounts of vitamins in their diet if they are receiving fresh green forage and/or premixed rations. A vitamin supplement may be required if your horse has a high-grain diet, low quality grass or hay, if your horse is under stress (travelling, competing), has prolonged strenuous activity, has had recent surgery or is not eating well.

HOW VITAMINS SUPPORT EQUINE WELLNESS

Many processes in the horse's body require a variety of vitamins in order to function at their optimum level. Vitamins are a key part in the enzyme processes, which are the drivers behind all of the metabolic processes. Your horse needs a wide variety of vitamins to help support and maintain the myriad of underlying mechanisms, which will in turn support optimized wellness. The best source of vitamins for your horse is from feed, where the vitamins are present with other nutrients which work synergistically to support your horse's wellness.

VITAMIN RICH FOODS

Grass Rosehips Dandelions Sunlight Wheat Germ

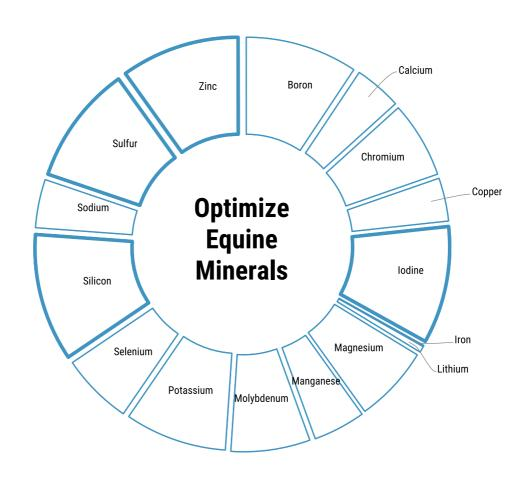
*There are many other foods but these are some of the common examples.



MINERAL INDICATORS

Consider - Increase Intake





Category Indicator Chart

The above chart provides an overview of the Minerals indicators which are specific to your horse. If this category is marked with a Priority, Advisory or Consider then these are items which might need to be addressed in your horse's nutritional regime.



EQUINE MINERALS

ABOUT MINERALS



Magnesium molecular model



Minerals are important for your horse's body to stay healthy as it uses minerals for many different jobs, including maintenance of body structure, fluid balance in cells (electrolytes), nerve conduction and muscle contraction.

There are two kinds of minerals: macro-minerals and micro-minerals.

Macro-minerals are minerals your horse's body needs in larger amounts. They include calcium, phosphorus, magnesium, sodium, potassium, chloride and sulphur. These minerals are vital to the development of the skeleton, muscle contraction, acid-base balance, activity of the nervous system and hoof and hair growth. Your horse's body needs just small amounts of micro-minerals. These include iron manganese, copper, iodine, zinc, cobalt and selenium. These minerals function in most of the chemical reactions in the body helping to metabolize nutrients, maintain connective tissue and joint tissue, aid in oxygen transport to muscle and perform as antioxidants. The best way for your horse's body to get the minerals it needs is by consuming fresh green pasture. However, even when this is available horses often do not receive all of the required minerals and in the quantities needed. Sweating depletes sodium, potassium and chloride so supplementation with electrolytes may be helpful for horses that sweat a lot. Young horses may need additional calcium, phosphorous, copper and zinc during the first year or two of life.

HOW MINERALS SUPPORT EQUINE WELLNESS

Many processes and structure in the horse's body require minerals in order to function at their optimum level. Minerals are a key part in the enzyme processes which are the drivers behind all of the horse's metabolic processes and also play a role in structure, muscle action and nerve transmission. A horse needs a wide variety of minerals to help support and maintain the myriad of underlying mechanisms which will in turn support optimized Wellness.

MINERAL RICH FEED

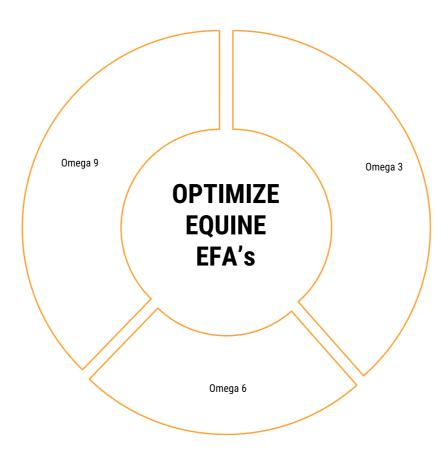
Kelp Rosehips Pink Rock Salt Brewer's Yeast Blackstrap Molassses Grass

*There are many other foods but these are some of the common examples.



FATTY ACIDS INDICATORS





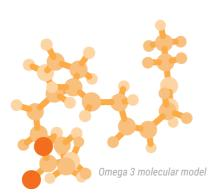
Category Indicator Chart

The above chart provides an overview of the EFA indicators which are specific to your horse. If this category is marked with a Priority, Advisory or Consider then these are items which you might wish to address through your horse's nutritional regime.



ESSENTIAL FATTY ACIDS

ABOUT ESSENTIAL FATTY ACIDS





Essential fatty acids, as they sound, are fats that are necessary within the horse's body. Though you have probably often heard the word 'fats' and associated it with bad health, there are some essential fatty acids that are necessary for survival.

Without them, serious damage can be caused to different systems within the horse's body. However, essential fatty acids are also not usually produced naturally within the body. This means that they have to be obtained by adding them to your horse's diet.

Improved stamina and endurance in performance horses is a result of including fats and oils as an energy source in their diets. When oil is digested, free fatty acids are incorporated into cell membranes but some fatty acids cannot be synthesized by the horse, or not in sufficient quantities to meet their nutritional needs, so are called "essential" fatty acids and must be available in the diet on a daily basis. Two of these essential fatty acids are called Omega 6 and Omega 3.

Oils containing higher levels of Omega 3 are found in the natural diet of horses (forage) and can be digested easily with positive affects in the horse's system but the Omega 6:3 ratio must be kept in balance when additional oils are included in their diet.

HOW EFA'S SUPPORT EQUINE WELLNESS

Short-term benefits include improved skin and coat condition, fewer skin allergies and anti-inflammation characteristics. Long-term benefits are numerous and are thought to include improved hoof quality, increased bone density, improved joint health and reduced muscle soreness, as well as increased tissue elasticity which reduces the incidence of EIPH (nasal bleeding) in performance horses. In addition, mares' milk contains higher Omega 3 levels which can result in healthier foals, by supporting their immune system resistance to infection, whilst Omega 3s also support stallion fertility by helping maintain sperm cell viability.

EFA RICH FOODS

Linseed
Fish Oil
Rapeseed
Soya bean
Chia Seeds
Hemp Oil
Coconut Oil (check?)
Almond Oil (check?)


*There are many other foods but these are some of the common examples.



ANTIOXIDANT INDICATORS

Priority - Increase Intake





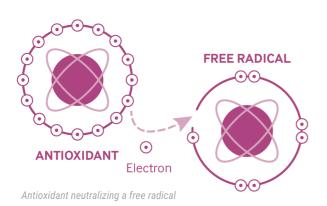
Category Indicator Chart


The above chart provides you with an overview of the Antioxidants indicators, which are specific to your horse. If this category is marked with a Priority, Advisory or Consider. Then these are items which you might wish to consider through your horse's nutritional regime.



EQUINE ANTIOXIDANTS

ABOUT ANTIOXIDANTS





Antioxidants are substances that may protect cells in your horse's body from free radical damage that can occur from exposure to certain chemicals, pollution, radiation and as a by-product of normal metabolism. Dietary antioxidants include selenium, vitamin A and related carotenoids, vitamins C and E, plus various phytochemicals such as lycopene, lutein and quercetin.

The good news is that if your horse is on green pasture, he is likely to be getting plenty of antioxidants. But many horses today do not (or cannot) have access to green pasture and the process of drying and curing hay destroys most of the antioxidants present within the plants. This is when antioxidant supplementation is necessary. Furthermore, some horses may need more antioxidants than their pasture can provide, such as horses in moderate to heavy work, older horses, growing horses, ill, injured or immune-compromised horses and horses with allergies.

HOW ANTIOXIDANTS SUPPORT WELLNESS

Our horses' bodies produce a lot of free oxygen molecules and other by-products, which can lead to oxidative stress. Anti-oxidants are a key part in the processes which support the horse's body to deal with these issues. Your horse needs a wide variety of antioxidant to help support its body to deal with oxidation and which will in turn support optimized Wellness.

ANTIOXIDANT RICH FEED

Nuts & Seeds Garlic Carrots Apples Alfalfa

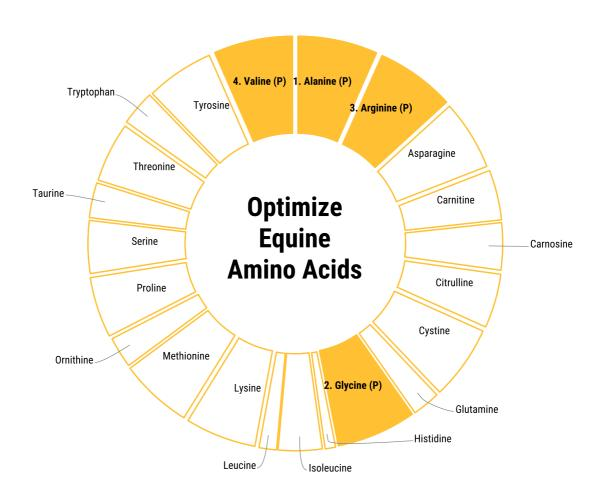
*There are many other foods but these are some of the common examples.



AMINO ACID INDICATORS

Priority - Increase Intake





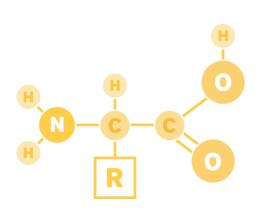
Category Indicator Chart

The above chart provides you with an overview of the Amino Acids indicators which are specific to your horse. If this category is marked with a Priority, Advisory or Consider then these are items which you might want to address through your horse's nutritional regime.



AMINO ACIDS

ABOUT AMINO ACIDS





Protein is needed by every living organism and, next to water, makes up the largest portion of body weight since it is contained in muscles, organs, hair, etc. The protein used in making up the horse's body is not derived from diet, but the dietary protein is broken down into amino acids and the horse's body then re-constitutes these amino acids into the specific proteins needed. Enzymes and hormones regulating body functions are also proteins. Amino acids are used in most of the horse's body processes from regulating the way the body works to how the brain functions – they activate and utilize vitamins and other nutrients. 22 amino acids constitute protein in a horse and he needs all 22 to build the proteins in his body. Of the 22, there are 10 that are called essential and these come from food. They must be provided in the diet because the horse cannot manufacture them on their own in the digestive tract. The three most lacking amino acids in the equine diet are lysine, methionine and threonine.

HOW AMINO ACIDS SUPPORT EQUINE WELLNESS

Many processes in the horse's body are supported by amino acids in order to function at their optimum level including muscle development, bone growth, hair/coat growth, prevention of fatty deposits in the liver, adrenaline production, growth efficiency, T-cell production, maintenance of plasma, mood stabilisation, blood clotting, muscle coordination and the prevention of nervous system degeneration.

AMINO ACID RICH FEED

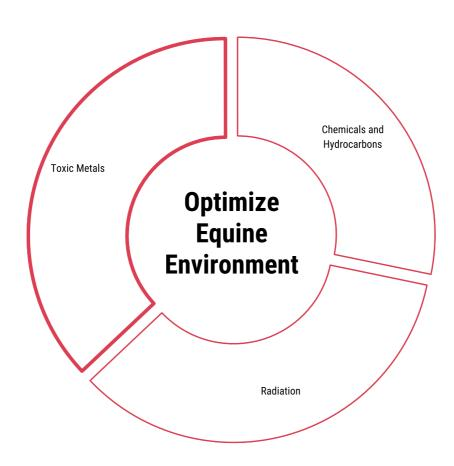
Seeds Grains Nuts Alfalfa Beet Pulp Wheat Ha Barley



ENVIRONMENTAL CHALLENGES INDICATORS

Consider - Reduce Load






Category Indicator Chart

The above chart provides you with an overview of the toxins indicators which are specific to your horse. If this category is marked with a Priority, Advisory or Consider then these are items which you might wish to address through your horse's nutritional regime.



EQUINE ENVIRONMENTAL CHALLENGE FEED

ABOUT CLEANSING FOODS



The horse's environment has changed dramatically and most of the biggest changes are in the area of man-made elements. The horse can accumulate many influences which are not well tolerated and these should be expelled through natural processes. However, these processes were not designed to cope with today's amount and variety of man-made elements and need extra support. The aim is to open positive energy flow and eliminate toxins that may lead to decreased immunity and eventual disease. Toxins can be brought on by the stress of a variety of factors including exercise, travel, injury, side effects from drugs, exposure to chemical poisons and pollution (including wormers and vaccines) and seasonal changes. Horses with healthy immune systems, no ill health, no exposure to new horses, ample clean water and plenty of exercise with free grazing on a wide variety of unpolluted grasses are at minimal risk. But in today's world of excess pollution, detoxification and toxic avoidance for your horse should be standard procedure. Avoid stress by following daily and seasonal routine and incorporate simple supports such as adding juniper to rinse water after exercise to release toxins.

RECOGNISING ENVIRONMENTAL EXPOSURES

If your horse is struggling to cleanse itself of accumulated waste you may notice one or more of the following; allergies, back pain, inability to sweat, diarrhoea, dry and/or scruffy coat, dry hooves with rings or ridges, dull eyes, foul odour of manure, low energy, moodiness, skin issues, slow healing, recurrent colic, recurrent respiratory problems, weight loss. Help and support is needed to maintain the myriad of underlying cleansing mechanisms which will in turn support optimized Wellness.

CLEANSING FEED

Beets
Apple
Garlic
Nuts & Seeds
Calendula
Cascara
Chaparral

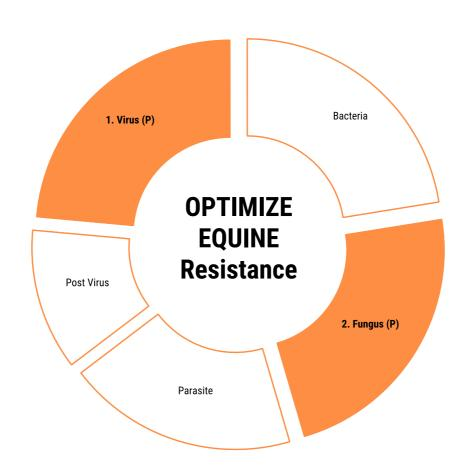
If there are foods recommended for you, see the tables on page 26.



RESISTANCE INDICATORS

Priority - Reduce Load





Category Indicator Chart

The above chart provides you with an overview of the Microbiology indicators which are specific to your horse. If this category is marked with a Priority, Advisory or Consider, then these are items which you might wish to address through your horse's nutritional regime.



EQUINE RESISTANCE FEED

ABOUT RESISTANCE FEED



Horses have a highly interactive multi-layered immune system composed of organs tissues, cells and chemicals. On a daily basis, our horses' bodies come under attack by microorganisms that can weaken defence ability. Natural processes are in place to help resistance to these attacks and there are additional feeds which can support the horse's natural ability to defend itself against these invaders. There are three key elements at the root of any problem with a horse's immune system and these are stress, nutrition and age.

KEEPING RESISTANCE STRONG

Your horse's body has an entire system dedicated to naturally resisting outside invaders and providing good protection to the cells and organs. The basics for maintaining a horse's immune system is to feed well, exercise regularly, keep a good weight, worm regularly and control flies which carry disease and can cause ligament damage. There are certain herbs that can actively boost the system and help your horse to produce more elements that can resist invaders.

RESISTANCE FEED

Garlic

Coconut Oil

Pumpkin Seeds

Spirulina

Kelc

≀osehins

Dried Dandelion Leaves

Apple Cider Vinegar

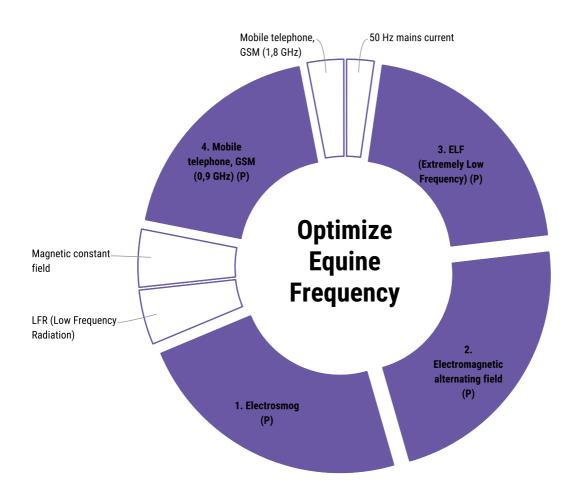
For specific foods that maybe recommended for you see page 26.



FREQUENCY INTERFERENCE INDICATORS

Priority - Reduce Exposure





Category Indicators Chart

The above chart provides you with an overview of the Frequency Interference Indicators which are specific to your horse. If this category is marked with a Priority, Advisory or Consider then these are considered items which you might wish to address through a change in environment and/or your horse's nutritional regime.



FREQUENCY INTERFERENCE

ABOUT INTERFERENCE FEED





Modern day electrical supply and technologies are largely powered by or utilize frequencies at the very low spectrum range. These are considered non-ionizing forms of EM radiation in the 50Hz to 1GHz range. There are many forms of natural frequency such as visible light or ultra violet light – even a horse's body and its cells have a very weak frequency field. Modern forms of frequency appear not to be very compatible with the equine body's own fields and this can create knock on effects for wellness. These factors can interfere with everyday communication within your horse's body and consideration should be given to supporting and maintaining normal function.

REDUCE EXPOSURE TO FREQUENCY INTERFERENCE

The effects that modern electrical environments are having on the wellness process for horses are not yet fully understood. It is clear, however, that there is some effect and that it would be sensible to start to minimise this to support the horse's body and maintain systems that may come under pressure from frequency interference. Structured water may support cellular communication and help to conserve energy in the system.

INTERFERENCE FEED

Spirulina Vitamin D3

Curcumin

EFAs

Calcium

Melatonin

B Vitamins

Sulfur

See page 27 for specific foods



90-DAY FEED RESTRICTIONS

WARNING - THIS IS NOT A FEED ALLERGY TEST. The feeds listed here should be restricted for the next 90days only. ALL KNOWN ALLERGIES must continue to be avoided at all times.

Consider - Avoidance Recommended

ALGAE	Oats/Oatmeal	MISC	Rosemary (Dried)	Pumpkin Seeds
Chlorella	Special K	Eggs	Sage	Sesame Seeds
Dried Spirulina	Wheat	Aloe Vera Juice	Spearmint	Sunflower Seeds
Kelp	Wheat Germ	Astragalus Bean	Dandelions	SPICES
Seaweed	GRASSES	Sugar	Echinacea	Cardamom
Spirulina	Barley Grass	Bee Pollen	Ginger	Cloves
FRUIT	Clover Grass	Beer	Ginger Root	Nutmeg
Apple Cider Vinegar	Rye	Brewer's Yeast	Hyssop	TEAS
Apples	Fresh Grass	Himalayan Salt	Licorice Root	Essiac Tea
Applesauce	Grass	Honey	Lucerne	Green Tea
Bananas	Wheat Grass	Maple Syrup	Lupins (soaked)	Black Tea
Bananas (skin on)	Clover Hay	Molasses	Nettles	VEGETABLES
Barberry	Cured Hay/Haylage	Nutritional Yeast	Peppermint	Reishi
Cantaloupe Melon	Fresh Hay (6-18 Months)	Soaked Sugar Beet Pulp	Red Raspberry Leaves	Carrots
Goji Berries	Grass Hay (Timothy, Fescue, Orchard)	Eucalyptus	Sarsaparilla Root Powder	Soybean Meal
Hawthorn Berries	Legume Hay	Olive Leaves	Wild Comfrey	Garlic
Papaya	New Hay (6 months to 1 year old)	OILS	Yarrow	Alfalfa
Red Apples	Timothy Hay	Canola Oil	Milk Thistle	Bok Choy
Strawberries	HERBS	Chia Seed Oil	Mint	Broccoli Sprouts
Watermelon	Basil	Coconut Oil	Oregano	Peas
Rosehips/Rosehip Tea	Chives	Flaxseed Oil	Wormwood (tea/capsules)	Raw Spinach
GRAINS	Cleavers	Grapeseed Oil	SEEDS	Snap Peas
Barley	Corainder (leaf and seed)	Menhaden Fish Oil	Black Oil Sunflower Seeds	Swiss Chard
Bran	Cress	Olive Oil	Buckwheat	Turnip Greens
Bran Flakes	Goldenseal	Oregano Oil	Celery Seed	Watercress
Brown Rice Bran	Lomatium (Parsley)	Soybean Oil	Chia Seeds	
Corn	Parsley	Sunflower Oil	Fennel Seeds	
Corn Flakes	Thyme (Dried)	PLANTS & HERBS	Flax Seeds	
Oat Bran	Yellowdock Root	Turmeric	Hemp Seeds	

The feed indicators list is from the epigenetic relevancy indicators and NOT a physical intolerance or allergy. Please continue to avoid feeding anything to your horse that you know has a physical effect. Please restrict the foods in red for a 90 day period.

Any indication in this report of an underlying feed restriction does not relate to physical feed Allergies. For allergy advice seek a veterinary professional. If you know your horse is ALLERGIC to feeds, they must always avoid them. Please refer to Feed Restrictions page.



EQUINE FEED RESTRICTIONS

ABOUT FEED RESTRICTIONS

There are many different levels at which feed can affect a horse from the severe to the very mild but all have the ability to affect the wellness processes.

There is feed your horse could be eating which show NO physical signs and symptoms of being a problem but which are not supporting the needs of the horse's body as they take up more energy to digest than the body gets in return. This puts pressure on the entire system and these feeds are best restricted in the short term and up to 90-days.

ENERGY FLOW

When horses are struggling against the feed they ingest, their bodies will end up using energy from another source in the body to digest and liberate key nutrients. This process leads to a compensation process which will leave another function unable to complete properly and this does not support overall function. So, it is important that they not only eat feed which can support the overall status of the body but also that they adjust for feed which might not be best supporting and maintaining normal functions in the short to medium term.

HOW FEED RESTRICTIONS SUPPORT WELLNESS

Removing feed in the short to medium term which might be contributing to a compensation in the energy flow of the horse's body, frees it up to operate more efficiently. Each feed that is adjusted (adjustment is different from avoidance) will better support the horse's body and this difference will be noticed both digestively and in the overall energy status of the horse's body. Feed adjustment means replacing some feeds with others which are better suited to support the horse's wellness processes.

PLEASE NOTE: Any indication in this report of underlying feed restrictions does not relate to physical feed allergies. For allergy advice seek a veterinary surgeon. If you know your horse is INTOLERANT or ALLERGIC to any feed, this must always be avoided.







90-DAY OPTIMIZE EQUINE PLAN

Step 1

The first and easiest step to optimizing is to restrict feeds which might be causing stress to your horse's digestive or immune system. Dealing with some feeds can drain the animals energy resources and stop the absorption of nutrients which are crucial to enzyme and metabolic function. See the table below for feeds that you should restrict for a minimum of 90-days

START Day 1

Coconut Oil	Pumpkin Seeds	Barley Grass	Eucalyptus	Parsley
Yarrow	Sunflower Seeds	Molasses	Corn Flakes	Thyme (Dried)

Step 2

The second step of optimization for your horse to avoid Environmental challenges, Interference indicators and feed additives, which could be compromising its enzyme function through key nutrient depletion and contributing to poor cellular expression. Use the links below to download documents which will indicate common sources of these so that they can easily avoided.

START Day 1

CLICK Here for more EMF/ELF Information

CLICK Here for more Toxins Information

Step 3

Step 3 of the optimizing process is to ensure that your horse is absorbing enough nutrients from the feed he is eating in order to fully support all of the enzymes processes in his body. A good quality systemic enzyme can support the breakdown of feeds and grains in the stomach so that nutrients can be readily released for the horse to process and use. A natural multi-strain probiotic will further assist with the breakdown and absorption of nutrients from the feed your horse eats and ensure that its daily nutritional needs are supported.

START Day 1

Step 4

The next step for optimization is to ensure that the quality of your horse's drinking water will support his body's need for hydration, waste removal and cellular communication. Water containing high levels of toxins (typical tap water) cannot be readily used by the horse's body for its key functions. Ensure that your horse has a regular source of clean drinking water.

START Day 1

Step 5

The next step for optimization is to increase your horse's intake of the feed which will help to address the priority and advisory nutritional indicators highlighted in your horse's report. This will help your horse to meet his body's nutritional needs and all around enzyme, metabolic and cellular functions; thereby supporting his wellness. See table Step 5 on page 25 for recommended feeds.

START Day 30

Step 6

The final step of the optimize equine plan is to support your horse's need to deal with any Environmental Challenges, Resistance and Interference indicators, which could be contributing to poor cellular expression and metabolic function. See the table on page 26 for the specific feeds and recommendations suggested for horse.

START Day 60



90-DAY OPTIMIZE EQUINE FEEDS

Optimize Indicator (STEP 5 - Nutrition)	Suggested Food Sources Day 30-90 (introduce as many foods as you can, at least 2 for each indicator)	
Alanine	Soybean Meal, Spirulina, Watercress, Brewer's Yeast, Corn, Wheat Bran	
Glycine	Soaked Sugar Beet Pulp, Soybean Meal, Sesame Seeds, Dried Spirulina, Brewer's Yeast, Alfalfa Hay (Cube/Pellet), Clover Hay, Legume Hay	
Silicon	Beer, Bran, Barley, Oats	
Arginine	Soaked Sugar Beet Pulp, Black Oil Sunflower Seeds, Sesame Seeds, Pumpkin Seeds, Soybean Meal, Spirulina, Oats, Wheatgerm, Watermelon, Alfalfa Hay (Cube/Pellet), Carrots (not for laminitics), Brewer's Yeast	
Valine	Soybean Meal, Soaked Lupins, Spirulina, Black Oil Sunflower Seeds, Snap Peas, Watercress	
Sulforaphane	Supplement, Broccoli Sprouts, Bok Choy, Watercress	
Zinc	Soaked Sugar Beet Pulp, Chia Seeds, Bee Pollen, Nutritional Yeast, Pumpkin Seeds, Peas, Sesame Seeds	
Sulfur	Bee Pollen, Chia Seeds, Bok Choy, Garlic	
lodine	Bee Pollen, Kelp, Chia Seeds, Seaweed, Himalayan Salt	
Anthocyanidins	Supplement	
Vitamin B2	Alfalfa Hay (Pellet/Cube), Legume Hay, Clover Hay, Bee Pollen, Corn Flakes, Carrots (not for laminitics), Spirulina, Bran, Maple Syrup, Peas, Grass Hay (Timothy, Fescue, Orchard)	
Vitamin B9	Fresh Grass, Soybean Meal, Wheatbran, Carrots (not for Laminitics), Beer	
Vitamin D3	Fresh Grass, Cured Hay/Haylage, New Hay (6 months to 1 year old), Sunlight, Bee Pollen	
Vitamin C	Green growing grass, Vitamin C Supplement, Sprouting Grains, Spirulina, Bee Pollen	
Betaine	Wheat Bran, Soaked Sugar Beet Pulp, Molasses (not for laminitics), Rolled Oats, Barley	

If you find adding the suggested feed to your horse's diet difficult, then you can choose to supplement the diet with nutritional supplements. Supplementation is not a replacement for eating a balanced and healthy diet but can be a way of helping to increase your horse's intake of specific nutrients or nutrient groups. When giving your horses supplements for Environmental Challenges and Resistance Indicators support you should seek the advice of a qualified veterinarian who can advise you on the products and processes involved.



90-DAY OPTIMIZE EQUINE FEEDS

Optimize Indicator (STEP 6 - Cleansing and Resistance)	Indicator	Suggested Food Sources Day 60-90 (introduce as many foods as you can, at least 2 for each indicator)
Resistance Foods	Virus	Garlic
Resistance Foods	Fungus	Garlic, Seaweed, Olive Oil
Environmental Foods	Toxic Metals	Goji Berries, Dandelion Root, Cleavers, Fennel Seeds, Wormwood (tea/capsules), Yellowdock Root, Barberry, Celery Seed, Hyssop, Goldenseal, Yarrow, Purified/Filtered Water, Coriander, Chlorella, Essiac Tea, Garlic, Seaweed, Vitamin C, Dandelion Leaves, Milk Thistle, Flax Seeds, Flaxseed Oil, Tumeric, Sarsaparilla Root Powder

If you find adding the suggested feed to your horse's diet difficult, then you can choose to supplement the diet with nutritional supplements. Supplementation is not a replacement for eating a balanced and healthy diet but can be a way of helping to increase your horse's intake of specific nutrients or nutrient groups. When giving your horses supplements for Environmental Challenges and Resistance Indicators support you should seek the advice of a qualified veterinarian who can advise you on the products and processes involved.





Thank you for investing your time and resources to get your horse's OPTIMIZE EQUINE PLAN.

Empower your horse by taking the quantum leap towards optimal nutritional support today!

business.cell-wellbeing.com

DISCLAIMER

These statements contained within this report have not been evaluated by the RCVS (UK). The USA has NAVTA, AVMA and AAVMC. This product is not intended to diagnose, treat, cure, or prevent any disease. Advice and recommendations given in this report or in personal consultation by phone, email, in-person, online coaching, or otherwise, is at the reader's sole discretion and risk. Your horse should see a qualified, licensed veterinarian before starting any nutritional or diet program. Information presented in this report is not to be interpreted as any kind of attempt to prescribe or practice medicine. No product offerings made as a result of this report are intended to treat, diagnose, cure or prevent any disease. You should always consults with a competent, fully-informed veterinarian when making decisions relating to your horse's health. You are advised to investigate and educate yourself about any health relation actions for your horse and any choices you make.

